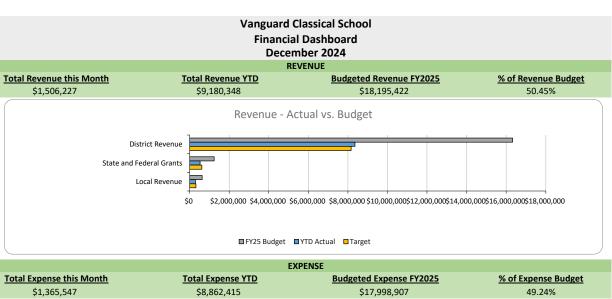
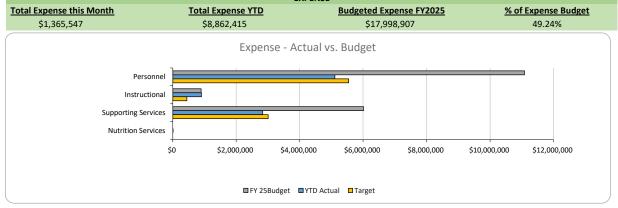


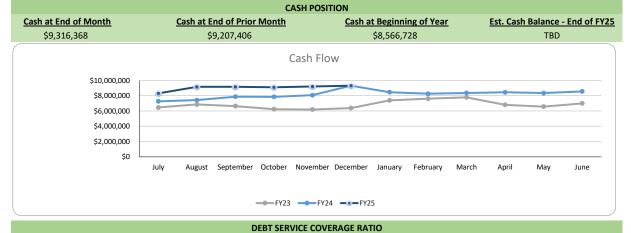
Monthly Financial Results

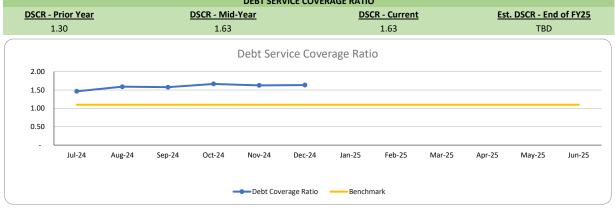
The Vanguard Classical School December 2024

Published on 10 Jan 2025



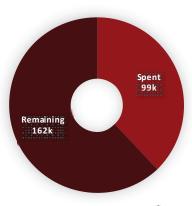




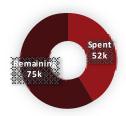


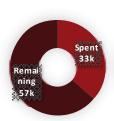
Grant Analysis
As of Dec 31,2024

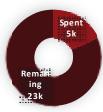
East - Total

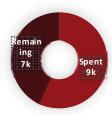




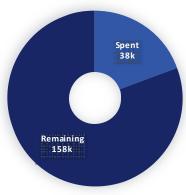




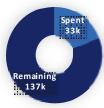




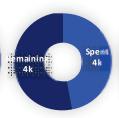
West - Total

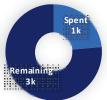


Title IA Title II Title IV Title IA FE









Vanguard Classical School - Combined

Statement of Financial Position - Unaudited As of December 31, 2024

	Current	Prior Year	\$ Variance
ASSETS			
Cash and Equivalents			
Operating Account	1,811,015	830,069	980,946
Legal Reserve	50,000	50,000	-
CSAFE	7,455,353	6,108,544	1,346,809
Cash and Equivalents	9,316,368	6,988,613	2,327,755
Other Assets			
Accounts Receivable	107,795	107,795	-
Grants Receivable	130,101	818,957	(688,856)
Prepaid Rent	-	74,991	(74,991)
Prepaid Expenses - Other	7,032	84,635	(77,602)
Security Deposit	35,000	35,000	
Other Assets	279,928	1,121,377	(841,449)
TOTAL ASSETS	9,596,296	8,109,990	1,486,306
LIABILITIES AND FUND BALANCE			
<u>Liabilities</u>			
Accounts Payable	84,862	3,309	81,553
Accrued Salaries & Benefits	936,327	757,802	178,525
Accrued Other	-	-	-
CIP Retainage	-	77,094	(77,094)
Deferred Revenue			
Liabilities	1,021,189	838,205	182,984
Fund Balance			
Unrestricted	4,358,594	2,858,785	1,499,809
Committed - Enrollment Contingency	2,400,000	2,400,000	-
Committed - Building Improvements	1,500,000	1,500,000	-
Restricted	50,000	50,000	-
Tabor Reserve	266,512	463,000	(196,488)
Fund Balance	8,575,107	7,271,785	1,303,322
TOTAL LIABILITIES AND FUND BALANCE	9,596,296	8,109,990	1,486,306

Vanguard Classical School - Combined

Statement of Activities - Unaudited Fiscal YTD - December 31, 2024

		Decemb	er 2024			YTI	D			Total	
	Actual	Dudget	¢ Varianco	% of Budget	Actual	Dudget	\$ Variance %	0/ of Dudget	FY24-25	Budget	% Domaining
REVENUES	Actual	Budget	3 variance	% of Buuget	Actual	Budget	3 variance /	% Of Buuget	Budget	Remaining	Remaining
District Revenue	1,392,637	1,360,577	32,059	102.4%	8,356,122	8,163,463	192,659	102.4%	16,326,927	7,970,805	48.8%
State and Federal Grants	73,977	103,203	(29,226)	71.7%	527,627	619,220	(91,593)	85.2%	1,238,441	710,814	57.4%
Local Revenue	39,613	52,505	(12,892)	75.4%	296,599	315,027	(18,428)	94.2%	630,054	333,455	52.9%
TOTAL REVENUES	1,506,227	1,516,285	(10,058)	99.3%	9,180,348	9,097,711	82,637	100.9%	18,195,422	9,015,074	49.5%
EXPENDITURES											
Personnel Expenses											
Salaries & Wages	651,194	687,427	(36,233)	94.7%	3,883,162	4,124,559	(241,397)	94.1%	8,249,118	4,365,956	52.9%
Additional Pay	16,645	18,687	(2,042)	89.1%	99,733	112,123	(12,390)	88.9%	224,245	124,512	55.5%
Benefits	196,082	217,772	(21,690)	90.0%	1,126,173	1,306,632	(180,459)	86.2%	2,613,263	1,487,090	56.9%
Total Personnel Expenses	863,920	923,886	(59,965)	93.5%	5,109,068	5,543,313	(434,245)	92.2%	11,086,627	5,977,559	53.9%
Instructional Expenses											
Purchased Services	105,883	31,270	74,614	338.6%	707,074	187,618	519,456	376.9%	375,235	(331,839)	OVER
Supplies & Materials	18,630	43,499	(24,869)	42.8%	199,454	260,995	(61,541)	76.4%	521,990	322,536	61.8%
Total Instructional Expenses	124,513	74,769	49,744	166.5%	906,528	448,613	457,915	202.1%	897,225	(9,303)	OVER
Supporting Services											
Purchased Services	41,179	63,228	(22,050)	65.1%	257,786	379,371	(121,585)	68.0%	758,742	500,956	66.0%
Business Services	4,525	5,685	(1,160)	79.6%	38,467	34,113	4,355	112.8%	68,225	29,758	43.6%
District Services	53,646	98,419	(44,772)	54.5%	583,170	590,511	(7,341)	98.8%	1,181,022	597,852	50.6%
Human Resources	12,837	8,122	4,716	158.1%	64,341	48,731	15,609	132.0%	97,463	33,122	34.0%
Property-Related Services	251,258	303,135	(51,877)	82.9%	1,813,873	1,818,810	(4,936)	99.7%	3,637,619	1,823,746	50.1%
Supplies & Materials	12,426	14,332	(1,906)	86.7%	79,577	85,992	(6,415)	92.5%	171,984	92,407	53.7%
Other Expense	-	8,333	(8,333)	0.0%	1,106	50,000	(48,894)	2.2%	100,000	98,894	98.9%
Total Supporting Services	375,872	501,255	(125,383)	75.0%	2,838,321	3,007,527	(169,207)	94.4%	6,015,055	3,176,734	52.8%
Nutrition Services	1,242	-	1,242		7,452	-	7,452		-	(7,452)	
TOTAL EXPENDITURES	1,365,547	1,499,909	(134,362)	91.0%	8,861,369	8,999,453	(138,085)	98.5%	17,998,907	9,137,538	50.8%
CHANGE IN NET ASSETS	140,680	16,376	124,304	859.0%	318,980	98,258	220,722	324.6%	196,515	(122,464)	OVER

Vanguard Classical School - East Campus

Statement of Activities - Unaudited Fiscal YTD - December 31, 2024

		Decemb	er 2024			YT	D			Total	
									FY24-25	Budget	%
REVENUES	Actual	Budget	\$ Variance	% of Budget	Actual	Budget	\$ Variance	% of Budget	Budget	Remaining	Remaining
District Revenue	919,907	893,823	26,084	102.9%	5,519,681	5,362,939	156,742	102.9%	10,725,878	5,206,197	48.5%
State and Federal Grants	47,211	63,886	(16,675)	73.9%	345,488	383,317	(37,828)	90.1%	766,633	421,145	54.9%
Local Revenue	6,426	25,774	(19,348)	24.9%	74,820	154,641	(79,821)	48.4%	309,282	234,463	75.8%
TOTAL REVENUES	973,543	983,483	(9,939)	99.0%	5,939,989	5,900,897	39,092	100.7%	11,801,793	5,861,805	49.7%
EXPENDITURES											
Personnel Expenses											
Salaries & Wages	375,322	438,032	(62,711)	85.7%	2,303,817	2,628,195	(324,377)	87.7%	5,256,390	2,952,572	56.2%
Additional Pay	7,274	11,450	(4,176)	63.5%	57,545	68,699	(11,154)	83.8%	137,397	79,853	58.1%
Benefits	113,965	137,762	(23,797)	82.7%	681,693	826,575	(144,881)	82.5%	1,653,149	971,456	58.8%
Total Personnel Expenses	496,561	587,245	(90,684)	84.6%	3,043,055	3,523,468	(480,413)	86.4%	7,046,936	4,003,881	56.8%
Instructional Expenses											
Purchased Services	95,455	26,430	69,025	361.2%	602,055	158,579	443,476	379.7%	317,157	(284,898)	OVER
Supplies & Materials	5,577	32,485	(26,907)	17.2%	143,495	194,907	(51,412)	73.6%	389,814	246,319	63.2%
Total Instructional Expenses	101,032	58,914	42,118	171.5%	745,550	353,486	392,064	210.9%	706,971	(38,578)	OVER
Supporting Services											
Purchased Services	21,288	37,387	(16,100)	56.9%	127,968	224,323	(96,354)	57.0%	448,646	320,677	71.5%
Business Services	2,952	2,654	298	111.2%	22,980	15,925	7,055	144.3%	31,850	8,870	27.9%
District Services	33,214	61,087	(27,873)	54.4%	402,435	366,524	35,911	109.8%	733,048	330,613	45.1%
Human Resources	7,589	5,248	2,341	144.6%	50,412	31,487	18,925	160.1%	62,974	12,562	19.9%
Property-Related Services	160,095	199,978	(39,884)	80.1%	1,191,570	1,199,870	(8,300)	99.3%	2,399,739	1,208,169	50.3%
Supplies & Materials	6,231	10,667	(4,435)	58.4%	49,564	63,999	(14,435)	77.4%	127,998	78,434	61.3%
Other Expense	-	5,833	(5,833)	0.0%	1,106	35,000	(33,894)	3.2%	70,000	68,894	98.4%
Total Supporting Services	231,369	322,855	(91,486)	71.7%	1,846,036	1,937,127	(91,092)	95.3%	3,874,255	2,028,219	52.4%
Nutrition Services	779	-	779		4,676	-	4,676		-	(4,676)	
TOTAL EXPENDITURES	829,741	969,014	(139,273)	85.6%	5,639,317	5,814,081	(174,764)	97.0%	11,628,162	5,988,845	51.5%
CHANGE IN NET ASSETS	143,803	14,469	129,334	993.9%	300,672	86,816	213,856	346.3%	173,631	(127,040)	OVER

Vanguard Classical School - West Campus

Statement of Activities - Unaudited Fiscal YTD - December 31, 2024

[Decemb	per 2024			Y	ΓD			Total	
•	A =+=1	Dudest	Ć Varianas	0/ of Dudoot	Astual	Dudest	Ć Variana	0/ of Ddoot	FY24-25	Budget	%
REVENUES	Actual	Budget	\$ variance	% of Budget	Actual	Budget	\$ variance	% of Budget	Budget	Remaining	Remaining
District Revenue	472,730	466,754	5,976	101.3%	2,836,441	2,800,524	35,917	101.3%	5,601,049	2,764,608	49.4%
State and Federal Grants	26,766	39,317	(12,551)	68.1%	182,139	235,904	(53,765)	77.2%	471,808	289,669	61.4%
Local Revenue	33,187	26,731	6,456	124.2%	221,779	160,386	61,393	138.3%	320,772	98,993	30.9%
TOTAL REVENUES	532,683	532,802	(119)	100.0%	3,240,360	3,196,814	43,545	101.4%	6,393,629	3,153,269	49.3%
EXPENDITURES											
Personnel Expenses											
Salaries & Wages	275,872	249,394	26,478	110.6%	1,579,344	1,496,364	82,980	105.5%	2,992,728	1,413,384	47.2%
Additional Pay	9,371	7,237	2,134	129.5%	42,189	43,424	(1,236)	97.2%	86,848	44,660	51.4%
Benefits	82,117	80,010	2,107	102.6%	444,480	480,057	(35,578)	92.6%	960,114	515,635	53.7%
Total Personnel Expenses	367,360	336,641	30,719	109.1%	2,066,012	2,019,845	46,167	102.3%	4,039,691	1,973,678	48.9%
Instructional Expenses											
Purchased Services	10,428	4,840	5,589	215.5%	105,019	29,039	75,980	361.6%	58,078	(46,941)	OVER
Supplies & Materials	13,053	11,015	2,038	118.5%	55,959	66,088	(10,129)	84.7%	132,176	76,217	57.7%
Total Instructional Expenses	23,481	15,854	7,627	148.1%	160,978	95,127	65,851	169.2%	190,254	29,276	15.4%
Supporting Services											
Purchased Services	19,891	25,841	(5,950)	77.0%	129,818	155,048	(25,230)	83.7%	310,096	180,278	58.1%
Business Services	1,573	3,031	(1,458)	51.9%	15,487	18,188	(2,700)	85.2%	36,375	20,888	57.4%
District Services	20,432	37,331	(16,899)	54.7%	180,735	223,987	(43,252)	80.7%	447,974	267,239	59.7%
Human Resources	5,249	2,874	2,375	182.6%	13,929	17,244	(3,316)	80.8%	34,489	20,560	59.6%
Property-Related Services	91,164	103,157	(11,993)	88.4%	622,304	618,940	3,364	100.5%	1,237,880	615,576	49.7%
Supplies & Materials	6,194	3,666	2,529	169.0%	30,013	21,993	8,020	136.5%	43,986	13,973	31.8%
Other Expense	-	2,500	(2,500)	0.0%	-	15,000	(15,000)	0.0%	30,000	30,000	100.0%
Total Supporting Services	144,503	178,400	(33,897)	81.0%	992,285	1,070,400	(78,115)	92.7%	2,140,800	1,148,515	53.6%
Nutrition Services	463	-	463		2,776	-	2,776		-	(2,776)	
TOTAL EXPENDITURES	535,806	530,895	4,911	100.9%	3,222,052	3,185,372	36,679	101.2%	6,370,745	3,148,693	49.4%
CHANGE IN NET ASSETS	(3,123)	1,907	(5,030)	-163.8%	18,308	11,442	6,866	160.0%	22,884	4,576	20.0%

Expenditures by Vendor Summary

December 2024

Ability Connection Colorado Addenbrooke Booster Club Adobe Alejandra Ontiveros Alerio Technology Group Alicia Betts Newton	3,309.66 350.00 20.74 1,199.98 550.00
Adobe Alejandra Ontiveros Alerio Technology Group Alicia Betts Newton	20.74 1,199.98 550.00
Alejandra Ontiveros Alerio Technology Group Alicia Betts Newton	1,199.98 550.00
Alerio Technology Group Alicia Betts Newton	550.00
Alicia Betts Newton	
	00.40
Alma Claviia	96.40
Alma Clavijo	112.00
Amazon	6,123.78
Amergis Healthcare Staffing inc.	53,109.05
Arbiterpay	4,000.00
Aurora Chamber of Commerce	1,000.00
Aurora Mental Health Center	5,000.00
Automated Business Products	138.39
B PRIME	139.32
Beta Health Association	10.00
Brightview Landscape Services, Inc.	447.00
BYU Continuing Education Independent Study	2,800.00
CBI ONLINE	138.00
CELEBRITY LANES	6,720.62
Charter Connect	2,000.00
Clearfly	622.15
COLO ADVANCED LIFE SUP	70.00
COLORADO DEPARTMENT	176.80
Colorado Doorways	3,329.63
Colorado Youth for a Change	7,200.00
COLORADOLEAGUE.ORG	300.00
Corporate Translation Services, Inc.	47.88
Costco	450.05
Crack-Ajax LLC	150.00
DENVER	538.00
Dollar Tree	95.05
Don Ogborn	560.00
Educational Networks Inc	3,374.80
EINSTEIN BROS. BAGELS	62.38
Encore Electric	351.00
EZCATER SABOR MEXICAN	245.00
Generation Schools Network Inc	3,000.00
Gillem Speech	11,329.50
GRADETRANSFERER	39.96
Halo Ali	205.60
ndeed	867.73
nterlynk Communications	245.00
JEWELRY EVERYDAY	89.25
Kkp-Printing	353.63
Lienne Catrambone	56.00

Expenditures by Vendor Summary

December 2024

	TOTAL
Mathias Lock & Key Inc.	290.00
MATHIAS LOCK AND KEY	290.00
Maura May	56.00
Meghan McMullan	56.00
MEOW WOLF	600.00
michaels	27.45
MICRO CENTER	179.99
MTECH Mechanical	6,023.24
Nurun Nahar	118.40
ODP Business Solutions	906.57
Orkin, LLC	220.98
Papa John's	105.38
Personal Touch Therapies, PC	75.00
Pinnacol Assurance	4,147.54
Pitney Bowes	78.43
QuickBooks Payments	36.31
RevTrak	37.66
ROCKY MOUNTAIN CLA	449.00
Safety Solved	300.00
Safeway	92.89
SAM'S CLUB	716.55
Sandoval Elevator Company CO	239.00
Sara Anderholm	93.60
Scoot Education Inc.	35,983.00
SENTRYPRO.NET	887.00
Shred-it	850.00
Simone Turnipseed	56.00
SKATE CITY AURORA	1,004.25
SOCIETYFORHUMANRESOURCE	264.00
Soliant	4,277.25
Sophia Ellis	56.00
Sparks Willson	1,372.00
SRM Stormwater Risk Management	60.00
Starbucks	179.60
STARFALL EDUCATION	355.00
Summit Service Group, Inc.	17,557.92
SynchroMSP	-2,322.00
Sysco Denver TARGET	8,220.84
	31.86
Tatonka Education Service Inc. PBC THAI BITE OF FUSION	19,500.00
THE HOME DEPOT	104.44
UMB Bank N.A.	50.94 75.940.00
United Glass Service	75,940.00 737.50
UPS	45.23
OI S	45.23

Expenditures by Vendor Summary December 2024

	TOTAL
Walmart	13.78
Xcel Energy	12,423.99
YMCA OF THE ROCKIES	8,645.50
Not Specified	1,043,138.37
TOTAL	\$1,365,596.81

DATE	TRANSACTION TYPE	NUM	NAME	MEMO/DESCRIPTION	CLR	AMOUN
	nk 4762 - Operating Expenditure			Divvy Cred EWALLET - Divvy Divvy Cred EWALLET - Divvy	R	-4,409.67 -4,409.67
12/03/2024	Check	9506	Haylee Rauterkus	Voided	R	0.00
12/03/2024	Check	9507	BC Services	The check#5023 from 6/28/24 Payroll was lost and has never cashed. Case was open with isolved #CA-4713402 1/8/24	R	-800.00
						-800.00
12/03/2024	Expenditure		Delta Dental	INSUR PREM DDCO INSUR PREM DDCO	R	-2,872.08 -2,872.08
12/04/2024	Check	9508	Samantha Dawson	Voided	R	0.00
12/05/2024	Expenditure		Arbiterpay	ARBITERPAY ARBITERPAY TRUST - referee ARBITERPAY ARBITERPAY TRUST - referee	R	-4,000.00 4,000.00
12/06/2024	Expenditure			BILLING BILL.COM LLC Billing Period 11/05/24 - 12/04/24 Billing Period 11/05/24 - 12/04/24	R	-217.55 108.77 108.78
12/10/2024	Check	9509	Domonique Jackson	Voided replacement for 11/30 check run	R	0.00
12/10/2024	Expenditure		RevTrak	XXXXXX5953 RevTrak XXXXXX5953 RevTrak	R	-3.06 3.06
12/10/2024	Expenditure		RevTrak	XXXXXX5953 RevTrak XXXXXX5953 RevTrak XXXXXX5953 RevTrak	R	-11.37 5.68 5.69
12/10/2024	Expenditure		RevTrak	XXXXXX5953 RevTrak XXXXXX5953 RevTrak	R	-19.95 19.95
12/11/2024	Expenditure			DEPOSIT CORRECTION DEPOSIT CORRECTION	R	-45.00 -45.00
12/11/2024	Expenditure			DEPOSIT CORRECTION DEPOSIT CORRECTION	R	-5.00 -5.00
12/12/2024	Bill Payment (Check)		Xcel Energy	# 904200490	R	-10,611.69
	(Crieck)					-10,611.69
12/16/2024	Expenditure		QuickBooks Payments	QBooks Onl INTUIT * QBooks Onl INTUIT QBooks Onl INTUIT	R	-36.31 18.15 18.16
12/16/2024	Expenditure			Divvy Cred EWALLET - Divvy Divvy Cred EWALLET - Divvy	R	-10,463.33 -10,463.33
12/20/2024	Check	9510	Alejandra Ontiveros	Volleyball Coaching		-599.99 599.99
12/24/2024	Bill Payment (Check)		Pinnacol Assurance	# 21900345	R	-4,147.54
	(OHECK)					-4,147.54

DATE	TRANSACTION TYPE	NUM	NAME	MEMO/DESCRIPTION	CLR	AMOUNT
0156 1st Ba	nk 4770 - Payroll					
	Expenditure			DIR DEP OPTUM BANK November DIR DEP OPTUM BANK November	R	-1,445.06 -1,445.06
12/10/2024	Expenditure		PERA	CONT 401k Colorado PERA Payroll 11/29 West CONT 401k Colorado PERA Payroll 11/29 West	R	-1,278.75 -1,278.75
12/10/2024	Expenditure		PERA	CONT 401k Colorado PERA 11/29/24 EAST CONT 401k Colorado PERA 11/29/24 EAST	R	-1,108.79 -1,108.79
12/10/2024	Expenditure		RevTrak	XXXXXX5953 RevTrak XXXXXX5953 RevTrak XXXXXX5953 RevTrak	R	-3.28 1.64 1.64
12/10/2024	Expenditure		PERA	CONT DEPOS Colorado PERA 11/29/24 WEST CONT DEPOS Colorado PERA 11/29/24 WEST	R	-87,353.73 -87,353.73
12/10/2024	Expenditure		PERA	CONT DEPOS Colorado PERA Payroll 11/29/24 EAST	R	-
				CONT DEPOS Colorado PERA Payroll 11/29/24 EAST		135,473.09 - 135,473.09
12/11/2024	Check	5041		CHECK # 5041 113024pr CHECK # 5041 113024pr	R	-938.84 -938.84
	nk 3577 - Insurance Bill Payment		Cigna Healthcare Financial Exhibit	# 11/25/24	R	-28,000.00
	(Check)					-28,000.00
12/17/2024	Check	SVCCHRG		Service Charge	R	-30.00 30.00
	Money Out Clearing Bill Payment (Check)		Lumen-Access Billing	Inv 3202X4-S-24313		-2,396.74 -2,396.74
10/02/0004	Dill Dovement		Alerio Technology Group	Inv 57457		-550.00
12/03/2024	Bill Payment (Check)		Aleno recimology Group	IIIV 37437		-550.00
12/03/2024	Bill Payment		Clearfly	Multiple invoices (details on stub)		-622.15
	(Check)					-622.15
12/03/2024	Bill Payment (Check)		Eye Med	Multiple invoices		-699.20
	(Offeck)					-699.20
12/03/2024	Bill Payment (Check)		Scoot Education Inc.	Multiple invoices		-22,800.00
	(Shoot)					-22,800.00
12/03/2024	Bill Payment (Check)		Amergis Healthcare Staffing inc.	Multiple invoices (details on stub)		-31,851.82
	. ,					-31,851.82
12/03/2024	Bill Payment		ODP Business Solutions	Multiple invoices		-1,739.79
			Edit 1 10 00			2/7

	TRANSACTION TYPE	NUM	NAME	MEMO/DESCRIPTION	CLR AMOUNT
	(Check)				-1,739.79
03/2024	Bill Payment		Denver Athletic	Multiple invoices	-236.12
	(Check)			·	-236.12
03/2024	Bill Payment		Summit Service Group, Inc.	Multiple invoices	-11,743.04
	(Check)		·	·	-11,743.04
03/2024	Bill Payment		Brightview Landscape Services, Inc.	Multiple invoices	-8,286.17
	(Check)				-8,286.17
03/2024	Bill Payment		MTECH Mechanical	Multiple invoices	-15,212.00
,	(Check)				-15,212.00
	Bill Payment		Sysco Denver	Multiple invoices (details on stub)	-3,721.42
	(Check)				-3,721.42
	Bill Payment		Crack-Ajax LLC	Inv INV-003626	-150.00
1	(Check)				-150.00
	Bill Payment		Charter Connect	Inv 2039	-2,000.00
	(Check)				-2,000.00
	Bill Payment		SRM Stormwater Risk Management	Inv VCS01BJ-15	-60.00
	(Check)				-60.00
	Bill Payment		Denver Metro League Finances / Colby	Inv 1135	-1,114.77
	(Check)		Buenteo		-1,114.77
	Bill Payment		Orkin, LLC	Inv 269727282	-125.99
,	(Check)				-125.99
	Bill Payment (Check)		Creative Business Resources	Inv 11-24393	-2,555.75
,	(Offects)				-2,555.75
	Bill Payment (Check)		Cengage Learning	Inv RB2537275	-75.00
	(Official)				-75.00
	Bill Payment (Check)		Sparks Willson	Inv 211187	-2,025.00
	(======				-2,025.00
	Bill Payment (Check)		THINKING MAPS	Inv INV0069175	-4,895.00
	,				-4,895.00
	Bill Payment (Check)		Crisis Prevention Institute	Inv NAIN-124566	-4,599.00
	,				-4,599.00

DATE	TRANSACTION TYPE	NUM	NAME	MEMO/DESCRIPTION	CLR AMOUN
12/03/2024	Bill Payment (Check)		Interlynk Communications	Inv 18597	-245.0
					-245.0
12/03/2024	Bill Payment (Check)		Gen Digital, Inc. (Frmr Norton Lifelock)	Inv 10010523819	-254.8
	,				-254.8
12/04/2024	Bill Payment (Check)		Lumen -Century Link 90583894	Inv 712539753	-945.2
	(/				-945.2
12/06/2024	Bill Payment (Check)		Curriculum Associates, LLC	Inv 90867481	-152.3
	,				-152.3
12/06/2024	Bill Payment (Check)		Meridian Fire and Security, LLC	Inv 37283616	-1,123.0
	(Circuity)				-1,123.0
12/11/2024	Bill Payment (Check)		Generation Schools Network Inc	Multiple invoices	-6,000.0
	(Official)				-6,000.0
12/11/2024	Bill Payment (Check)		Summit Service Group, Inc.	Multiple invoices	-5,560.0
	(Official)				-5,560.0
12/11/2024	Bill Payment (Check)		Mathias Lock & Key Inc.	Inv 315744	-290.0
	(Offeck)				-290.0
12/11/2024	Bill Payment (Check)		Imagine Learning LLC Dept2195	Inv 1034649	-3,225.0
	(Offeck)				-3,225.0
12/11/2024	Bill Payment (Check)		Orkin, LLC	Inv 271116488	-94.9
	(Official)				-94.9
12/11/2024	Bill Payment (Check)		Amergis Healthcare Staffing inc.	Inv E14849530296	-1,445.C
	(Crieck)				-1,445.C
12/11/2024	Bill Payment		Aflac Group Insurance	Inv VCS November 24	-1,666.4
	(Check)				-1,666.4
12/11/2024	Bill Payment		Shred-it	Inv 8009202403	-180.0
	(Check)				-180.0
12/11/2024	Bill Payment		Aurora Water	Acct A068610 - Inv A068610 10.15-11.13	-1,088.5
	(Check)				-1,088.5
12/11/2024	Bill Payment		Kkp-Printing	Inv 2410435	-353.6
	(Check)				-353.6
12/11/2024	Bill Payment		Miller & Steiert, P.C.	Inv 121404	-625.0
	(Check)				-625.0
					-625.0

DATE	TRANSACTION TYPE	NUM	NAME	MEMO/DESCRIPTION	CLR AMOUNT
12/11/2024	Bill Payment (Check)		T-Mobile	Inv 970451463 11.21.24	-755.75
	(Official)				-755.75
12/11/2024	Bill Payment (Check)		Joseph McCrea	Inv 11/22/24	-17.96
	(Crissily)				-17.96
12/11/2024	Bill Payment (Check)		Itzhelt Cordero	Inv 11/22/024	-34.90
	()				-34.90
12/11/2024	Bill Payment (Check)		Sara Anderholm	Inv 12/4/24	-93.60
	,				-93.60
12/11/2024	Bill Payment (Check)		Simone Turnipseed	Inv 12/4/24	-56.00
					-56.00
12/11/2024	Bill Payment (Check)		Alicia Betts Newton	Inv 12/4/24	-96.40
					-96.40
12/11/2024	Bill Payment (Check)		Shane Smith	Inv 11/19/24	-56.00
					-56.00
12/11/2024	Bill Payment (Check)		Halo Ali	Inv 8331	-149.60
					-149.60
12/11/2024	Bill Payment (Check)		Sandoval Elevator Company CO	Inv 10054	-239.00
					-239.00
12/11/2024	Bill Payment (Check)		Corporate Translation Services, Inc.	Inv 288470	-47.88
					-47.88
12/11/2024	Bill Payment (Check)		Meridian Fire and Security, LLC	Inv 37283697	-3,445.00
	D.W. D.				-3,445.00
12/11/2024	Bill Payment (Check)		Ability Connection Colorado	Inv 29860	-3,346.57
10/11/0004	DIII D		T. I. E. I. I. O. I. I. BBO		-3,346.57
12/11/2024	Bill Payment (Check)		Tatonka Education Service Inc. PBC	Inv 842	-19,500.00 -19,500.00
10/19/2024	Bill Daymont		Automated Business Products	Multiple invoices	
12/18/2024	Bill Payment (Check)		Automated business Products	Multiple invoices	-138.39 -138.39
10/19/2024	Bill Payment		MTECH Mechanical	Multiple invoices	
12/10/2024	(Check)		IVITEOTT IVICOTALIIO	Multiple invoices	-5,348.61 -5,348.61
12/18/2024	Bill Payment		Sysco Denver	Multiple invoices	-3,416.51
12/10/2024	(Check)		Cysco Deliver	พเนเนคเอ แบบเบอร	-0,410.51

DATE	TRANSACTION TYPE	NUM	NAME	MEMO/DESCRIPTION	CLR AMOUNT
					-3,416.51
12/18/2024	Bill Payment (Check)		Gillem Speech	Multiple invoices	-11,329.50
	(Circuity)				-11,329.50
12/18/2024	Bill Payment (Check)		Personal Touch Therapies, PC	Inv 5794	-75.00
	(/				-75.00
12/18/2024	Bill Payment (Check)		Brightview Landscape Services, Inc.	Inv 9178879	-447.00
	,				-447.00
12/18/2024	Bill Payment (Check)		Aurora Mental Health Center	Inv 1224 VANG EAST	-5,000.00
	,				-5,000.00
12/18/2024	Bill Payment (Check)		World's Finest Chocolate, Inc.	Inv 91493028	-7,020.00
	,				-7,020.00
12/18/2024	Bill Payment (Check)		Educational Networks Inc	Inv 25307-A	-3,374.80
	,				-3,374.80
12/18/2024	Bill Payment (Check)		Gen Digital, Inc. (Frmr Norton Lifelock)	Inv 10010532632	-329.78
	,				-329.78
12/18/2024	Bill Payment (Check)		Beta Health Association	Inv G000951516	-390.50
	,				-390.50
12/18/2024	Bill Payment (Check)		Leaf	Inv 17550656	-4,723.68
					-4,723.68
12/18/2024	Bill Payment (Check)		RoadRunner Recycling, Inc	Inv RR-612251	-3,275.54
					-3,275.54
12/18/2024	Bill Payment (Check)		Pitney Bowes	Inv 12/2/24	-78.43
					-78.43
12/18/2024	Bill Payment (Check)		Colorado Youth for a Change	Inv 2770	-15,600.00
					-15,600.00
12/18/2024	Bill Payment (Check)		Scoot Education Inc.	Inv 99892	-10,937.00
					-10,937.00
12/18/2024	Bill Payment (Check)		Nurun Nahar	Inv 12/4/24	-118.40
					-118.40
12/23/2024	Bill Payment (Check)		UMB Bank N.A.	Inv 2025-01-01	-75,940.00
					-75,940.00
12/24/2024	Bill Payment		Sysco Denver	Inv 659591919	-2,353.43

DATE	TRANSACTION TYPE	NUM NAME	MEMO/DESCRIPTION	CLR	AMOUNT
	(Check)				-2,353.43

A/P Aging Summary

As of December 31, 2024

	CURRENT	1 - 30	31 - 60	61 - 90	91 AND OVER	TOTAL
95 Percent Group Inc					0.00	\$0.00
Ability Connection Colorado	2,281.33	1,028.33				\$3,309.66
Addenbrooke Booster Club		350.00				\$350.00
Aflac Group Insurance	1,793.71					\$1,793.71
Alejandra Ontiveros		599.99				\$599.99
Alerio Technology Group	550.00					\$550.00
Alma Clavijo		112.00				\$112.00
Amergis Healthcare Staffing inc.		51,664.05				\$51,664.05
Aurora Chamber of Commerce		1,000.00				\$1,000.00
Aurora Public Schools (print)					0.00	\$0.00
Aurora Water					0.00	\$0.00
BYU Continuing Education Independent Study		2,800.00				\$2,800.00
CenturyLink 86473419					0.00	\$0.00
Charter UP LLC					3,415.44	\$3,415.44
Class Recognition of Colorado Inc.					0.00	\$0.00
Colorado Doorways	3,329.63					\$3,329.63
Colorado Youth for a Change	7,200.00		8,400.00			\$15,600.00
Crack-Ajax LLC	150.00					\$150.00
Delta Dental	4,956.96					\$4,956.96
Don Ogborn		560.00				\$560.00
Encore Electric	351.00					\$351.00
Halo Ali		56.00				\$56.00
Jostens Inc					-316.20	\$ -316.20
Leaf					0.00	\$0.00
Lienne Catrambone		56.00				\$56.00
Maura May		56.00				\$56.00
Meghan McMullan		56.00				\$56.00
MTECH Mechanical	2,147.63					\$2,147.63
ODP Business Solutions	906.57				-1.94	\$904.63
Orkin, LLC		125.99				\$125.99
Pamela Polke					0.00	\$0.00
Scoot Education Inc.		25,046.00				\$25,046.00
Shred-it	850.00					\$850.00
Soliant	4,277.25					\$4,277.25
Sophia Ellis		56.00				\$56.00
Sparks Willson		1,372.00				\$1,372.00
SRM Stormwater Risk Management	60.00					\$60.00
Summit Service Group, Inc.	12,324.80	5,233.12				\$17,557.92
Sysco Denver	2,450.90					\$2,450.90
THINKING MAPS					0.00	\$0.00
UMB Bank N.A.		-75,940.00				\$ -75,940.00
Vanguard Classical School		-			0.00	\$0.00
Waste Management					0.00	\$0.00
Xcel Energy	12,423.99				0.00	\$12,423.99

A/P Aging Summary As of December 31, 2024

	CURRENT	1 - 30	31 - 60	61 - 90	91 AND OVER	TOTAL
TOTAL	\$56,053.77	\$22,876.98	\$8,400.00	\$0.00	\$3,097.30	\$90,428.05

10155 1st Bank 4762 - Operating, Period Ending 12/31/2024

RECONCILIATION REPORT

Reconciled on: 01/08/2025

Reconciled by: Elena Osovskaya

Any changes made to transactions after this date aren't included in this report.

Summary	USD
Statement beginning balance Checks and payments cleared (26) Deposits and other credits cleared (41)	1,418,640.11
Uncleared transactions as of 12/31/2024	26 270 25
Register balance as of 12/31/2024 Cleared transactions after 12/31/2024	1,423,272.08
Uncleared transactions after 12/31/2024 Register balance as of 01/08/2025	1 253 162 52

Details

Checks and payments cleared (26)

AMOUNT (USD)	PAYEE	REF NO.	TYPE	DATE
-643.62		113024pr	Journal	11/30/2024
-1,000.00		DD return pay	Journal	12/01/2024
-4,409.67			Expense	12/02/2024
-800.00	BC Services	9507	Check	12/03/2024
-117,958.79		BILL 12-03-24 AP vhSr	Journal	12/03/2024
-2,872.08	Delta Dental		Expense	12/03/2024
-945.27		BILL 12-04-24 AP vk&O	Journal	12/04/2024
-4,000.00	Arbiterpay		Expense	12/05/2024
-1,275.32		BILL 12-06-24 AP vqT*	Journal	12/06/2024
-217.55			Expense	12/06/2024
-804.70		Off cycle121024pr	Journal	12/10/2024
-19.95	RevTrak		Expense	12/10/2024
-11.37	RevTrak		Expense	12/10/2024
-3.06	RevTrak		Expense	12/10/2024
-5.00			Expense	12/11/2024
-48,533.79		BILL 12-11-24 AP vR#I	Journal	12/11/2024
-45.00			Expense	12/11/2024
-10,611.69	Xcel Energy		Bill Payment	12/12/2024
-36.31	QuickBooks Payments		Expense	12/16/2024
-10,463.33			Expense	12/16/2024
-1,504.40		BILL 12-18-24 AP tvqF	Journal	12/18/2024
-7,020.00		BILL 12-18-24 AP wbVw	Journal	12/18/2024
-71,540.74		BILL 12-18-24 AP wbWH	Journal	12/18/2024
-75,940.00		BILL 12-23-24 AP Cv	Journal	12/23/2024
-4,147.54	Pinnacol Assurance		Bill Payment	12/24/2024
-2,353.43		BILL 12-24-24 AP rpT	Journal	12/24/2024

Total -367,162.61

Deposits and other credits cleared (41)

DATE	TYPE	REF NO.	PAYEE	AMOUNT (USD)
12/03/2024	Check	9506	Haylee Rauterkus	0.00
12/04/2024	Check	9508	Samantha Dawson	0.00
12/06/2024	Deposit			23.28
12/06/2024	Deposit		RevTrak	52.18
12/06/2024	Deposit			9.64
12/06/2024	Journal	BILL 12-06-24 AP vwi	mC	56.00
12/09/2024	Deposit			116.78

AMOUNT (USD)	PAYEE	REF NO.	TYPE	DATE
19.18			Deposit	12/09/2024
0.00	Domonique Jackson	9509	Check	12/10/2024
30.00			Deposit	12/11/2024
500.00			Deposit	12/11/2024
451.00			Deposit	12/11/2024
30.00			Deposit	12/11/2024
0.10		BILL 12-11-24 AP vR\$F	Journal	12/11/2024
4,644.00			Deposit	12/11/2024
31.00			Deposit	12/11/2024
470.99			Deposit	12/11/2024
10.00			Deposit	12/11/2024
276.00			Deposit	12/11/2024
67.13			Deposit	12/11/2024
257.09			Deposit	12/11/2024
285.00			Deposit	12/11/2024
345.00			Deposit	12/11/2024
180.00			Deposit	12/11/2024
474.25			Deposit	12/11/2024
280.00			Deposit	12/12/2024
75.75			Deposit	12/12/2024
20.00			Deposit	12/12/2024
50.00			Deposit	12/12/2024
306.00			Deposit	12/12/2024
946.35			Deposit	12/12/2024
56.00		BILL 12-13-24 AP vYmz	Journal	12/13/2024
78.59			Deposit	12/16/2024
56.00		BILL 12-17-24 AP wbW)	Journal	12/17/2024
1,330.00		BILL 12-17-24 AP wbXR	Journal	12/17/2024
800,000.00			Deposit	12/18/2024
2.82			Deposit	12/18/2024
31.64			Deposit	12/19/2024
7,020.00		BILL 12-21-24 AP ggi	Journal	12/21/2024
58.34			Deposit	12/23/2024
600,000.00			Deposit	12/27/2024

Total 1,418,640.11

Additional Information

Uncleared checks and payments as of 12/31/2024

AMOUNT (USD)	PAYEE	REF NO.	TYPE	DATE
-275.00	Critter Control of Denver	9094	Bill Payment	01/13/2023
-54.50	Maggie Barton	9296	Check	04/07/2023
-866.88	Carolina Biological Supply Co.		Bill Payment	05/11/2023
-1,582.00	Lumen -Century Link 90583894	9317	Check	05/23/2023
-375.00	Tower Community Fellowship	9353	Check	08/22/2023
-54.50	Zachary Caudle	9360	Check	08/29/2023
-1,465.35	Amanda Engelhart		Check	08/31/2023
-41.00	JW PEPPER (deleted)		Bill Payment	09/06/2023
-159.54	Mathias Lock & Key Inc.		Bill Payment	10/27/2023
-1,714.40		BILL 11-17-23 AP vZ\$5	Journal	11/17/2023
-54.50	Ericka Garcia	9471	Check	05/21/2024
-14,498.60	Xcel Energy		Bill Payment	06/17/2024
-949.33	Waste Management		Bill Payment	07/07/2024
-118.40	Daniella Fain	9500	Check	11/06/2024
-3,470.26		Off cycle121024pr	Journal	12/10/2024
-599.99	Alejandra Ontiveros	9510	Check	12/20/2024

Total -26,279.25

DATE	TYPE	REF NO.	PAYEE	AMOUNT (USD)
01/02/2025	Expense			-12,048.21
01/03/2025	Journal	BILL 01-03-25 AP bf!5		-121,566.04
01/03/2025	Bill Payment		Delta Dental	-4,956.96
01/07/2025	Journal	BILL 01-07-25 AP bsdR		-27,264.93
01/07/2025	Journal	BILL 01-07-25 AP bseQ		-150.00
01/22/2025	Bill Payment		Pinnacol Assurance	-4,123.42
Total	ын ғаушен		Filliacoi Assurance	-170,109.56

10156 1st Bank 4770 - Payroll, Period Ending 12/31/2024

RECONCILIATION REPORT

Reconciled on: 01/07/2025

Reconciled by: Elena Osovskaya

Any changes made to transactions after this date aren't included in this report.

Summary	USD
Statement beginning balance Checks and payments cleared (11) Deposits and other credits cleared (3) Statement ending balance	347,664.84 -808,971.50 801,000.00 339,693.34
Register balance as of 12/31/2024	339,693.34

Details

Checks and payments cleared (11)

AMOUNT (USD)	PAYEE	REF NO.	TYPE	DATE
-262.65		113024pr	Journal	11/30/2024
-1,445.06			Expense	12/09/2024
-1,278.75	PERA		Expense	12/10/2024
-1,108.79	PERA		Expense	12/10/2024
-3.28	RevTrak		Expense	12/10/2024
-87,353.73	PERA		Expense	12/10/2024
-2,273.78		Off cycle121024pr	Journal	12/10/2024
-135,473.09	PERA		Expense	12/10/2024
-938.84		5041	Check	12/11/2024
-2,220.56		123124 pr	Journal	12/31/2024
-576,612.97		123124 pr	Journal	12/31/2024

Total -808,971.50

Deposits and other credits cleared (3)

DATE	TYPE	REF NO.	PAYEE	AMOUNT (USD)
12/01/2024	Journal	direct deposit return		1,000.00
12/20/2024	Deposit			400,000.00
12/23/2024	Deposit			400,000.00

Total 801,000.00

10159 1st Bank 3577 - Insurance, Period Ending 12/17/2024

RECONCILIATION REPORT

Reconciled on: 01/08/2025

Reconciled by: Elena Osovskaya

Any changes made to transactions after this date aren't included in this report.

Summary				
Service charge Checks and payments Deposits and other cr	s cleared (1) edits cleared (2)			-30.00 -28,000.00 69,200.92
Register balance as o	of 12/17/2024			41,170.92
Details				
Checks and payments	s cleared (1)			
DATE	TYPE	REF NO.	PAYEE	AMOUNT (USD)
12/01/2024	Bill Payment		Cigna Healthcare Financial Ex	-28,000.00
Total				-28,000.00
Deposits and other cr	redits cleared (2)			
DATE	TYPE	REF NO.	PAYEE	AMOUNT (USD)
11/07/2024	Expense			30,000.00
11/22/2024	Expense			39,200.92
Total				69,200.92

10311 CSAFE - East, Period Ending 12/31/2024

RECONCILIATION REPORT

Reconciled on: 01/07/2025

Reconciled by: Elena Osovskaya

Any changes made to transactions after this date aren't included in this report.

Summary	USD
Statement beginning balance Interest earned Checks and payments cleared (1) Deposits and other credits cleared (0) Statement ending balance	3,291.62 -400,000.00
Register balance as of 12/31/2024	564,884.10

Details

Checks and payments cleared (1)

DATE	TYPE	REF NO.	PAYEE	AMOUNT (USD)
12/20/2024	Deposit			-400,000.00
Total				-400,000.00

10310 CSAFE - West, Period Ending 12/31/2024

RECONCILIATION REPORT

Reconciled on: 01/07/2025

Reconciled by: Elena Osovskaya

Any changes made to transactions after this date aren't included in this report.

Summary				USD	
Statement beginning balance Interest earned Checks and payments cleared (3) Deposits and other credits cleared (2) Statement ending balance Register balance as of 12/31/2024				31,839.45 	
				6,890,469.36	
Details					
Checks and payment	s cleared (3)				
DATE	TYPE	REF NO.	PAYEE	AMOUNT (USD)	
12/18/2024	Deposit			-800,000.00	
12/23/2024	Deposit			-400,000.00	
12/27/2024	Deposit			-600,000.00	
Total				-1,800,000.00	
Deposits and other cr	redits cleared (2)				
DATE	TYPE	REF NO.	PAYEE	AMOUNT (USD)	
12/04/2024	Journal	December PPR		462,598.31	
12/04/2024	Journal	December PPR		798,810.20	
Total				1,261,408.51	